





BUILDING TOTALS

152,253 SF

Spaces Available



152,253 SF

TOTAL BUILDING SIZE

\$6.25/SF WHSE \$10.75/SF OFFICE GROSS

LEASE RATE

## **PROPERTY SPECIFICATIONS**

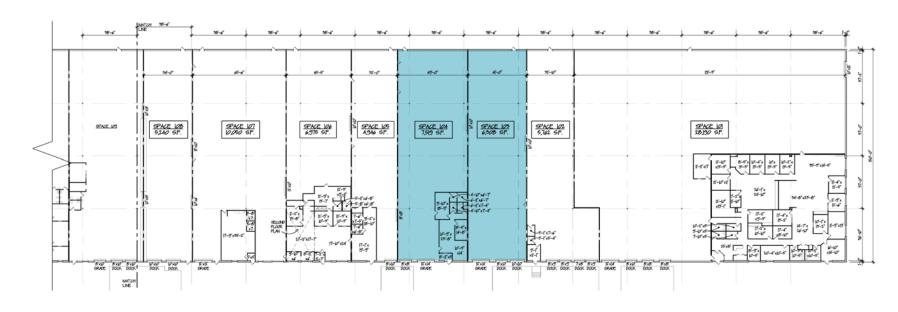
CONSTRUCTED	1972	AIR-CONDITIONED	Office / Rooftop
CONSTRUCTION	Brick / Block	SPRINKLERED	100% Wet
CEILING HEIGHT	18'	POWER	200A / 110/208 V
LIGHTING	Fluorescent / T-8	ROOF	Flat
HEAT	Overhead Gas		

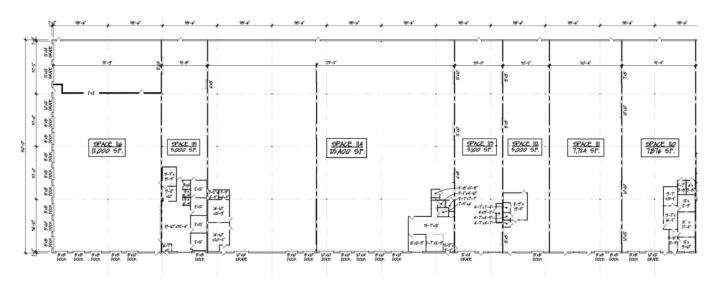
## **CURRENT AVAILABILITIES**

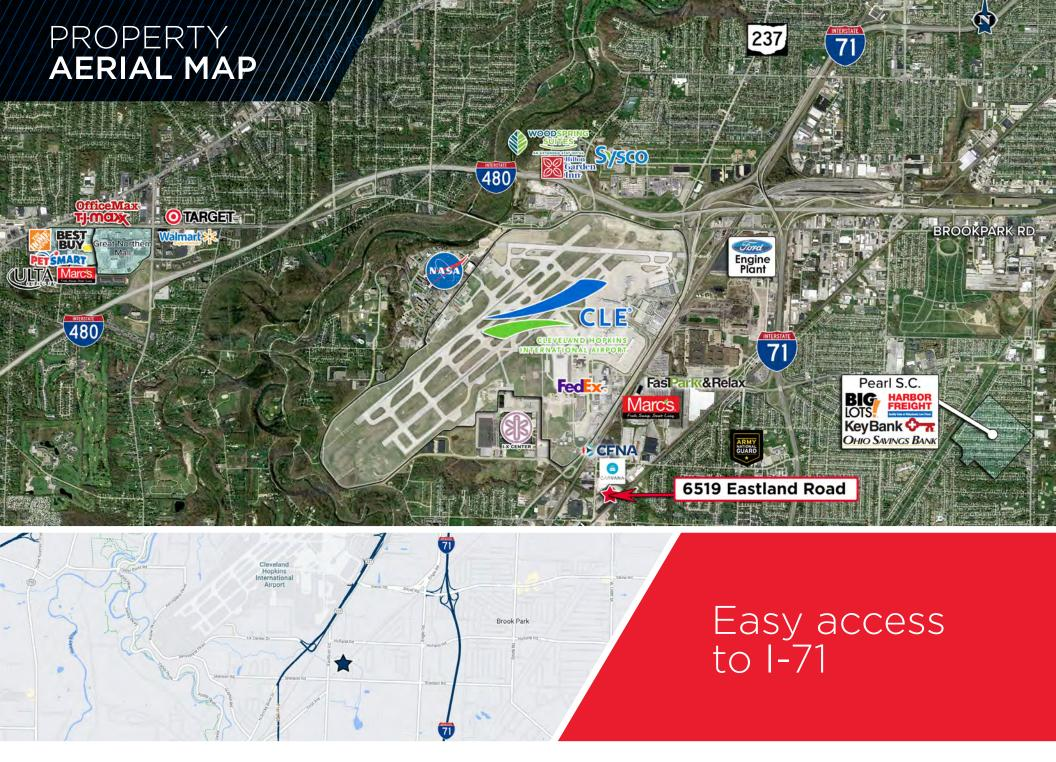
## UNITS 103 & 104

13,827 SF TOTAL SPACE AVAILABLE	1,000 SF  EXISTING OFFICE SPACE	12,827 SF EXISTING WHSE SPACE
TWO (2)  DRIVE-IN  DOORS	THREE (3) DOCKS	<b>TODAY</b> AVAILABLE

## PROPERTY FLOOR PLAN







**FRED CHRISTIE** / Executive Vice President & Partner Emeritus fchristie@crescorealestate.com / +1 216 525 1468



