





PROPERTY SPECIFICATIONS

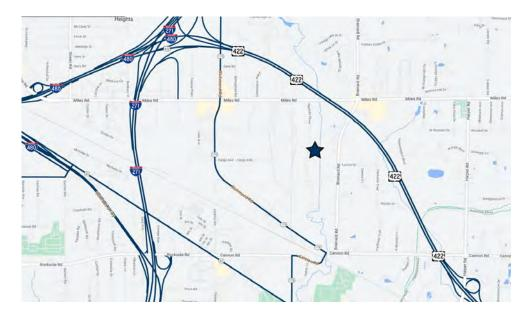
BUILDING SF	30,000 SF
LAND SIZE	2.16 acres
YEAR BUILT	1973
CONSTRUCTION	Precast
COLUMN SPACING	30'x33'
CEILING HEIGHT	15'
ROOF	EPDM (rubber)
SPRINKLER	Wet
LIGHTING	Fluorescent
HEAT	Gas

CURRENTLY AVAILABLE

	Unit H
Total SF:	3,000 SF
Office SF:	750 SF
Warehouse SF:	2,250 SF
Truck Docks:	0
Drive-in Doors:	1

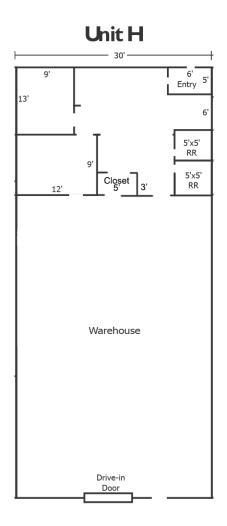
\$10.50/SF MG - Office \$5.50/SF MG - Warehouse

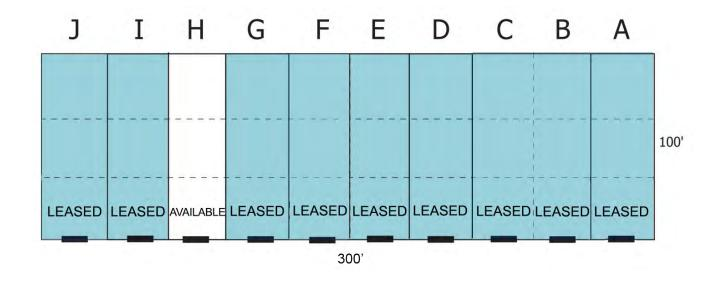
LEASE RATE



Easy access to I-480, I-271 and State Route 422

PROPERTY FLOOR PLAN







BOB GARBER, SIOR / Executive Vice President & Partner Emeritus / +1 216 525 1467 / bgarber@crescorealestate.com

 $Independently\ Owned\ and\ Operated\ /\ A\ Member\ of\ the\ Cushman\ \&\ Wakefield\ Alliance$

Cushman & Wakefield Copyright 2023. No warranty or representation, express or implied, is made to the accuracy or completeness of the information contained herein, and same is submitted subject to errors, omissions, change of price, rental or other conditions, withdrawal without notice, and to any special listing conditions imposed by the property owner(s). As applicable, we make no representation as to the condition of the property (or properties) in question. A licensee at Cushman & Wakefield | CRESCO may have an interest in the client entity offering this property for sale.

6100 Rockside Woods Blvd, Suite 200 Cleveland, Ohio 44131 Main +1 216 520 1200 crescorealestate.com